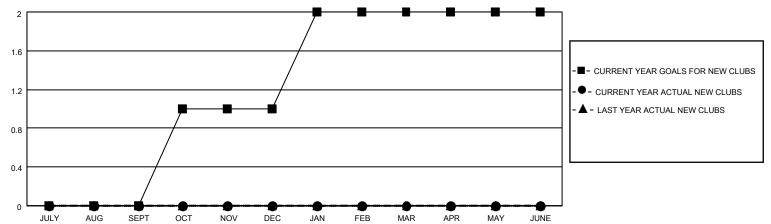
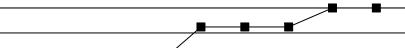
## MONTHLY MEMBERSHIP PROGRESS REPORT

**LOCATION ILLINOIS** District 1 M Results as of: 1/31/2023

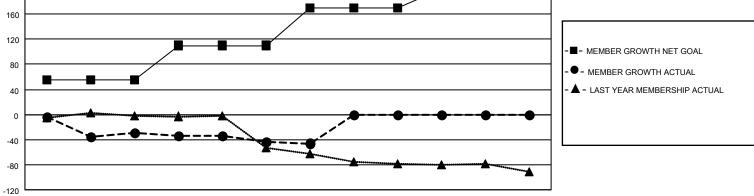
Clubs RESULTS FOR 2022-2023				Members RESULTS FOR 2022-2023			
JULY/AUG/SEPT	0	0	1	JULY/AUG/SEPT	55	26	54
OCT/NOV/DEC	1	0	0	OCT/NOV/DEC	55	18	31
JAN/FEB/MAR	1	0	0	JAN/FEB/MAR	60	4	7
APR/MAY/JUNE	0	0	0	APR/MAY/JUNE	30	0	0

## GOALS AND ACTUAL NEW CLUBS CUMULATIVE





GOALS AND ACTUAL MEMBERS CUMULATIVE



MAY

JUNE

DROPPED CLUBS: 1		20 CLUBS OF 53 ADDED 1 OR MORE NEW MEMBERS	GENDER DISTRIBUTION		
		WORE NEW WEINBERG	MALE FEMALE	1,007 (79.86%) 254 (20.14%)	
DROPPED MEMBERS			NON BINARY PREFER NOT TO ANSWER	0 (0.00%) 0 (0.00%)	
DECEASED	13		THE ENTITY TO ANOWER	0 (0.0070)	
CLUB CANCELLED	0	CLICK HERE FOR CUMULATIVE	TOTAL FAMILY UNIT MEMBERS	133	
OTHER	79	MEMBERSHIP DATA			
TOTAL	92		FAMILY MEMBERS PAYING HAL	F DUES 69	

JULY

AUG

SEPT

200